FPA7-0.7-6.0R/2294

Directional Antenna



The most important thing we build is trust

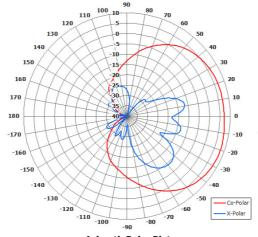
Key Features

High Gain

High Power

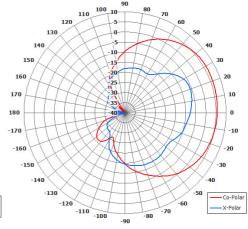
Directional Pattern

Heavy Duty Design

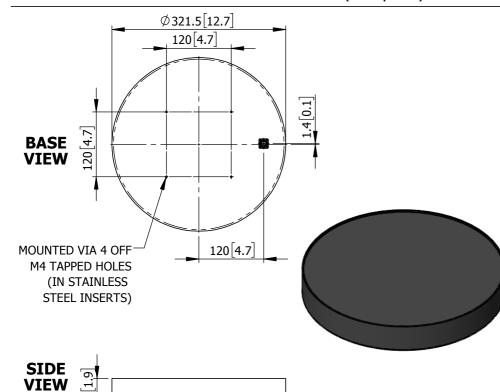


Azimuth Polar Plot (similar product)

N(F) CONNECTOR



Elevation Polar Plot (similar product)



ELECTRICAL

20 W

MECHANICAL

Power Rating:

Standard Finish Black

 Mass:
 1.23 Kg / 2.71 lbs

 Temperature:
 −40° to +60°C

 Wind Loading:
 3.98 Kg / 8.75 lbs @ 100 mph

MOUNTING OPTIONS

Kits Available: MK2

See Separate Data Sheets

Data Available from 0.4-6.0 GHz

DS: 2294-2 Issued: 140818 Dimensions: mm [inches] M

Chelton Limited trading as Cobham Antenna Systems, Microwave Antennas

Chelton Limited has a policy of continuous development and stress that the information provided is a guide only and does not constitute an offer or contract or part thereof. Whilst every effort is made to ensure the accuracy of the information contained in this Data Sheet, no responsibility can be accepted for any errors or omissions.

The copyright of antenna designs and images is copyright protected and owned by Chelton Limited. ©Chelton Limited.

For further information please contact:

Cobham Antenna Systems, Microwave Antennas, Lambda House, Cheveley, Newmarket, Suffolk, CB8 9RG, UK

T: +44 (0) 1638 732177

E: newmarket.sales@cobham.com

W: www.cobham.com/antennasystems/ microwaveantennas