SA13-2.2L/1853

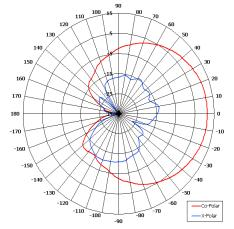
Sector Antenna

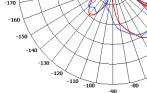


Key Features

Designed for Commercial
Applications Suitable for Multiple
Applications
Left Hand Circular Polarised

Low Profile Compact

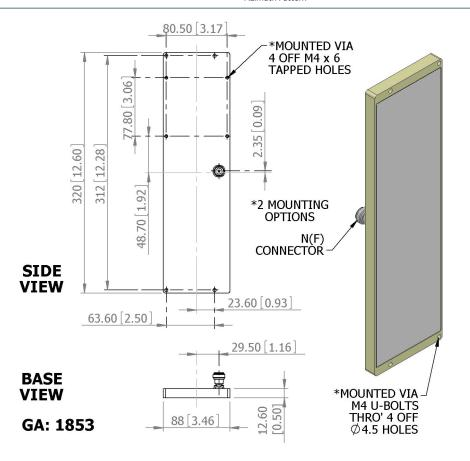




Azimuth Pattern

Elevation Pattern

170 180



ELECTRICAL	
Frequency	2.10 - 2.30 GHz
Gain	13 dBiC Nom
Polarisation	Left Hand Circular
Beamwidth	80° (Az) x 20° (El) Approx
Axial Ratio	3 dB Typ
VSWR	1.5:1 into 50 Ohms
Power Rating	10 W
Front to Back	30 dB
MECHANICAL	
Standard Finish	Gloss White
Mass	465g (16.4 oz)
Temperature	-20° to +50°C
Wind Loading	4,5 Kg (10.0 lbs) @ 100mph
MOUNTING OPTIONS	
Kits Available	M4 U Bolts, MK4
See separate data sheet	.s

___X-Polar

Issued 130111

Chelton Limited has a policy of continuous development and stress that the information provided is a guide only and does not constitute an offer or contract or part thereof. Whilst every effort is made to ensure the accuracy of the information contained in this brochure, no responsibility can be accepted for any errors or omissions.

The copyright of antenna designs and images is copyright protected and owned by Chelton Limited. ©Chelton Limited

For further information please contact: Chelton Limited, Lambda House, Cheveley, Newmarket, Suffolk CB8 9RG, UK. T: +44 (0)1638 732 177 E: newmarket.sales@chelton.com W: www.chelton.com/microwave