FPA19-5.5VH/490



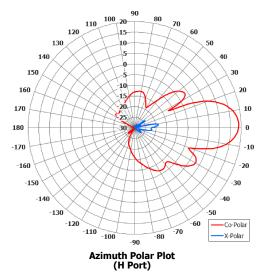
COBHAM

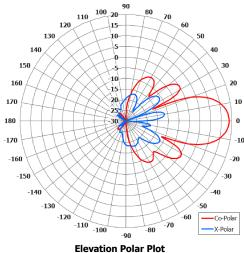
The most important thing we build is trust

Key Features:

Low profile rugged design

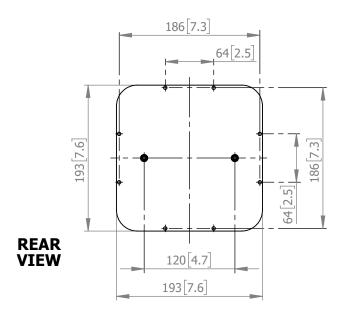
High gain directional antenna

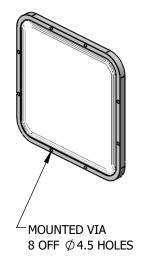




SIDE 0 2 x SMA(F)

CONNECTORS





ELECTRICAL

| Frequency: | 5.250 - 5.825 GHZ |
|---------------|-----------------------------|
| Gain: | 18.5 dBiC Typ. (Both ports) |
| Polarisation: | Vertical & Horizontal |
| Beamwidth: | 18.5° (Az) x 19° (El) Typ. |
| Cross Polar: | >20 dB |
| VSWR: | 1.8:1 Max. |
| Power Rating: | 5 W |

(H Port)

MECHANICAL

| Standard Finish: | White radome |
|-------------------------|--------------------|
| Mass: | 0.61 Kg / 1.34 lbs |
| Temperature: | −20 to +50°C |
| Wind Loading: | 54 N @ 100 mph |

MOUNTING OPTIONS

Kits Available: N/A
See Separate Data Sheets

DS: 0490-4 Issued: 220920 Dimensions: mm [inches] M

Chelton Limited trading as Cobham Antenna Systems, Microwave Antennas

Chelton Limited has a policy of continuous development and stress that the information provided is a guide only and does not constitute an offer or contract or part thereof. Whilst every effort is made to ensure the accuracy of the information contained in this Data Sheet, no responsibility can be accepted for any errors or omissions.

The copyright of antenna designs and images is copyright protected and owned by Chelton Limited. ©Chelton Limited.

For further information please contact:

Cobham Antenna Systems, Microwave Antennas, Lambda House, Cheveley, Newmarket, Suffolk, CB8 9RG, UK

T: +44 (0) 1638 732177

E: newmarket.sales@cobham.com W: www.cobham.com/antennasystems/

microwaveantennas